





























Features

- · Constant Voltage + Constant Current mode output
- Metal housing design with functional Ground
- · Built-in active PFC function
- · Class 2 power unit
- No load / Standby power consumption < 0.5W
- IP67 / IP65 rating for indoor or outdoor installations
- Function options: output adjustable via potentiometer; 3 in 1 dimming (dim-to-off); Smart timer dimming; DALI
- · Typical lifetime>50000 hours
- · 5 years warranty

Applications

- LED street lighting
- LED architectural lighting
- · LED bay lighting
- LED floodlighting
- Type "HL" for use in Class I, Division 2 hazardous (Classified) location.

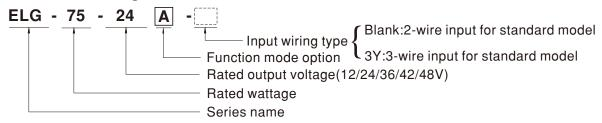
GTIN CODE

MW Search: https://www.meanwell.com/serviceGTIN.aspx

Description

ELG-75 series is a 75W AC/DC LED driver featuring the dual mode constant voltage and constant current output. ELG-75 operates from 100~305VAC and offers models with different rated voltage ranging between 12V and 48V. Thanks to the high efficiency up to 90%, with the fanless design, the entire series is able to operate for -40° C ~ +85° C case temperature under free air convection. The design of metal housing and IP67/IP65 ingress protection level allows this series to fit both indoor and outdoor applications. ELG-75 is equipped with various function options, such as dimming methodologies, so as to provide the optimal design flexibility for LED lighting system

Model Encoding



Type	IP Level	Function	Note
Blank	IP67	lo and Vo fixed.	In Stock
Α	IP65	Io and Vo adjustable through built-in potentiometer.	In Stock
В	IP67	3 in 1 dimming function (0~10Vdc, 10V PWM signal and resistance)	In Stock
AB	IP65	Io and Vo adjustable through built-in potentiometer & 3 in 1 dimming function (0~10Vdc, 10V PWM signal and resistance)	In Stock
DA	IP67	DALI control technology.	In Stock
Dx	IP67	Built-in Smart timer dimming function by user request.	By request
D2	IP67	Built-in Smart timer dimming and programmable function.	In Stock

ELG-75 series

SPECIFICATION

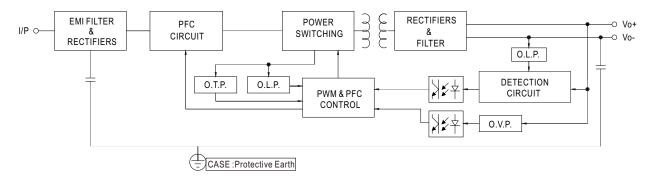
MODEL		ELG-75-12	ELG-75-24	ELG-75-36	ELG-75-42	ELG-75-48		
	DC VOLTAGE	12V	24V	36V	42V	48V		
	CONSTANT CURRENT REGION Note.2	6 ~ 12V	12 ~ 24V	18 ~ 36V	21 ~ 42V	24 ~ 48V		
	RATED CURRENT	5A	3.15A	2.1A	1.8A	1.6A		
		200VAC ~ 305VAC	<u>'</u>	<u>'</u>	·			
		60W	75.6W	75.6W	75.6W	76.8W		
	RATED POWER Note.5	100VAC ~ 180VAC		•				
		48W	60W	60W	60W	60W		
	RIPPLE & NOISE (max.) Note.3		200mVp-p	250mVp-p	250mVp-p	250mVp-p		
	KII I EE & NOISE (IIIAX.) Note.3		pe only (via built-in pote		200111111	2001117 P		
	VOLTAGE ADJ. RANGE		21.6 ~ 26.4V	,	07.0 40.01/	42.2 52.0\/		
OUTPUT		10.8 ~ 13.2V		32.4 ~ 39.6V	37.8 ~ 46.2V	43.2 ~ 52.8V		
	CURRENT ADJ. RANGE	Adjustable for A/AB-Type only (via built-in potentiometer)						
		2.5 ~ 5A	1.57 ~ 3.15A	1.05 ~ 2.1A	0.9 ~ 1.8A	0.8 ~ 1.6A		
	VOLTAGE TOLERANCE Note.4		±3.0%	±2.5%	±2.5%	±2.0%		
	LINE REGULATION	±0.5%	±0.5%	±0.5%	±0.5%	±0.5%		
	LOAD REGULATION	±2.0%	±1.0%	±1.0%	±0.5%	±0.5%		
	SETUP, RISE TIME Note.6	500ms, 100ms/115VAC, 230VAC						
	HOLD UP TIME (Typ.)	10ms/ 230VAC 10ms/ 115VAC(at full load)						
	VOLTAGE RANGE Note.5	100 ~ 305VAC 142 ~ 431VDC						
	TOLINGE NAME NOTE:	(Please refer to "STATIC CHARACTERISTIC" section)						
	FREQUENCY RANGE	47 ~ 63Hz						
	POWER FACTOR			\geq 0.92/277VAC@full lo				
	TOTALITATION	(Please refer to "PO\	VER FACTOR (PF) C	HARACTERISTIC" secti	on)			
	TOTAL HADMONIC DISTORTION			C; @load≧75%/277VA0				
	TOTAL HARMONIC DISTORTION			STORTION(THD)" sec				
INPUT	EFFICIENCY (Typ.)	86%	88%	89%	90%	90%		
	AC CURRENT	0.7A / 115VAC 0.45	A / 230VAC 0.38A/27	7VAC				
	INRUSH CURRENT(Typ.)	COLD START 50A(twi	dth=350µs measured at	50% Ipeak) at 230VAC; Pe	r NEMA 410			
	MAX. No. of PSUs on 16A							
	CIRCUIT BREAKER	5 units (circuit breaker of type B) / 8 units (circuit breaker of type C) at 230VAC						
	LEAKAGE CURRENT	<0.75mA / 277VAC						
	NO LOAD / STANDBY POWER CONSUMPTION	No load power consumption <0.5W for Blank / A / Dx / D2-Type Standby power consumption <0.5W for B / AB / DA-Type						
	TOTAL CONCOUNT TION							
	OVER CURRENT	95 ~ 108%						
		Constant current limiting, recovers automatically after fault condition is removed Hiccup mode, recovers automatically after fault condition is removed						
DOTECTION	SHORT CIRCUIT				1= =0.	54 0014		
PROTECTION	OVER VOLTAGE	14 ~ 18V	28 ~ 34V	41 ~ 48V	47 ~ 54V	54 ~ 62V		
	AVED TEMPEDATURE	Shut down output voltage, re-power on to recover						
	OVER TEMPERATURE	<u> </u>	age, re-power on to rec					
	WORKING TEMP.	,	ease refer to " OUTPUT	LOAD vs TEMPERATURE	" section)			
	MAX. CASE TEMP.	Tcase=+85°C						
	WORKING HUMIDITY	20 ~ 95% RH non-cond						
ENVIRONMENT	STORAGE TEMP., HUMIDITY	-40 ~ +80°C, 10 ~ 95% RH						
	TEMP. COEFFICIENT	±0.03%/°C (0 ~ 60°C)						
	VIBRATION		<u>, , , , , , , , , , , , , , , , , , , </u>	in. each along X, Y, Z axes				
	SAFETY STANDARDS	UL8750(type"HL"), CSA C22.2 No. 250.13-12; IEC/BS EN/EN/AS/NZS 61347-1, IEC/BS EN/EN/AS/NZS 61347-2-13 independent, BS EN/EN62384;EAC TP TC 004;BIS IS15885(for 12A/12DA/12B/24A/24B/24DA/36A/36B/42A/42B/48A/48B only); IP65 or IP67; GB19510.1, GB19510.14; KC61347-1,KC61347-2-13 approved						
	DALI STANDARDS	Compliance to IEC62386-101,102,(207 by request) for DA Type only						
SAFETY &	WITHSTAND VOLTAGE	I/P-O/P:3.75KVAC I/P-FG:2.0KVAC O/P-FG:1.5KVAC						
EMC	ISOLATION RESISTANCE	I/P-O/P, I/P-FG, O/P-FG:100M Ohms / 500VDC / 25°C / 70% RH						
LINO	EMC EMISSION	Compliance to BS EN/EN55015,BS EN/EN61000-3-2 Class C (@load≥50%) ; BS EN/EN61000-3-3; GB17743, GB17625.1; EAC TP TC 020; KC KN15,KN61547						
	EMC IMMUNITY	Compliance to BS EN/EN61000-4-2,3,4,5,6,8,11; BS EN/EN61547, light industry level (surge immunity Line-Earth 6KV, Line-Line 4KV); EAC TP TC 020; KC KN15, KN61547						
	MTBF	3451.7K hrs min. Telcordia SR-332 (Bellcore) ;331.3K hrs min. MIL-HDBK-217F (25°C)						
	DIMENSION	180*63*35.5mm (L*W*H)						
	PACKING	0.8Kg;16pcs/13.4Kg/0.67CUFT						
NOTE	All parameters NOT specially mentioned are measured at 230VAC input, rated current and 25°C of ambient temperature. Please refer to "DRIVING METHODS OF LED MODULE". Ripple & noise are measured at 20MHz of bandwidth by using a 12" twisted pair-wire terminated with a 0.1uf & 47uf parallel capacitor. Tolerance: includes set up tolerance, line regulation and load regulation. De-rating may be needed under low input voltages. Please refer to "STATIC CHARACTERISTIC" sections for details. Length of set up time is measured at first cold start. Turning ON/OFF the driver may lead to increase of the set up time. The driver is considered as a component that will be operated in combination with final equipment. Since EMC performance will be affected by the complete installation, the final equipment manufacturers must re-qualify EMC Directive on the complete installation again. This series meets the typical life expectancy of >50,000 hours of operation when Tcase, particularly (c) point (or TMP, per DLC), is about 70°C or less. Please refer to the warranty statement on MEAN WELL's website at http://www.meanwell.com D.The ambient temperature derating of 3.5°C/1000m with fanless models and of 5°C/1000m with fan models for operating altitude higher than 2000m(6500f). I.For any application note and IP water proof function installation caution, please refer our user manual before using.							

- 11.For any application note and IP water proof function installation caution, please refer our user manual before using. https://www.meanwell.com/Upload/PDF/LED_EN.pdf
- % Product Liability Disclaimer: For detailed information, please refer to https://www.meanwell.com/serviceDisclaimer.aspx



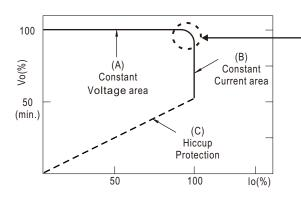
■ Block Diagram

PFC fosc: 50~120KHz PWM fosc: 60~130KHz



■ DRIVING METHODS OF LED MODULE

X This series is able to work in either Constant Current mode (a direct drive way) or Constant Voltage mode (usually through additional DC/DC driver) to drive the LEDs.

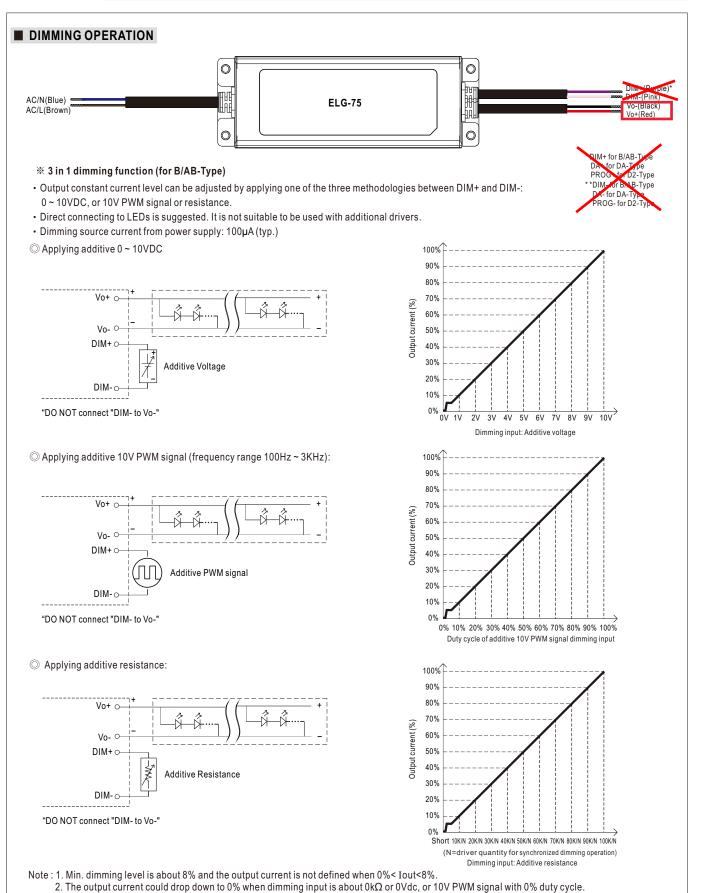


Typical output current normalized by rated current (%)

In the constant current region, the highest voltage at the output of the driver depends on the configuration of the end systems.

Should there be any compatibility issues, please contact MEAN WELL.







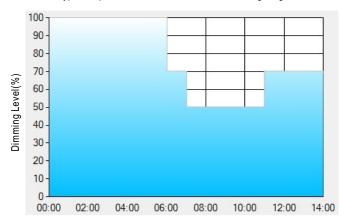
DALI Interface (primary side; for DA-Type)

- · Apply DALI signal between DA+ and DA-.
- DALI protocol comprises 16 groups and 64 addresses.
- · First step is fixed at 8% of output.

Smart timer dimming function (for Dxx-Type by User definition)

MEAN WELL Smart timer dimming primarily provides the adaptive proportion dimming profile for the output constant current level to perform up to 14 consecutive hours. 3 dimming profiles hereunder are defined accounting for the most frequently seen applications. If other options may be needed, please contact MEAN WELL for details.

Ex: O D01-Type: the profile recommended for residential lighting



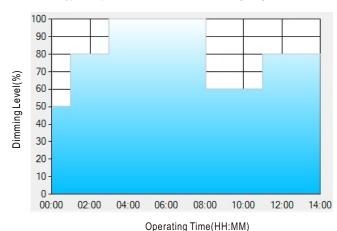
Set up for D01-Type in Smart timer dimming software program:

	T1	T2	Т3	T4
TIME**	06:00	07:00	11:00	
LEVEL**	100%	70%	50%	70%

Operating Time(HH:MM)

- **: TIME matches Operating Time in the diagram whereas LEVEL matches Dimming Level. Example: If a residential lighting application adopts D01-Type, when turning on the power supply at 6:00pm, for instance:
- [1] The power supply will switch to the constant current level at 100% starting from 6:00pm.
- [2] The power supply will switch to the constant current level at 70% in turn, starting from 0:00am, which is 06:00 after the power supply turns on.
- [3] The power supply will switch to the constant current level at 50% in turn, starting from 1:00am, which is 07:00 after the power supply turns on.
- [4] The power supply will switch to the constant current level at 70% in turn, starting from 5:00am, which is 11:00 after the power supply turns on. The constant current level remains till 8:00am, which is 14:00 after the power supply turns on.

Ex: O D02-Type: the profile recommended for street lighting



Set up for D02-Type in Smart timer dimming software program:

	T1	T2	Т3	T4	T5
TIME**	01:00	03:00	8:00	11:00	
LEVEL**	50%	80%	100%	60%	80%

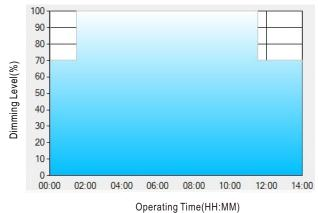
- **: TIME matches Operating Time in the diagram whereas LEVEL matches Dimming Level. Example: If a street lighting application adopts D02-Type, when turning on the power supply at 5:00pm, for instance:
- [1] The power supply will switch to the constant current level at 50% starting from 5:00pm.
- [2] The power supply will switch to the constant current level at 80% in turn, starting from 6:00pm, which is 01:00 after the power supply turns on.
- [3] The power supply will switch to the constant current level at 100% in turn, starting from 8:00pm, which is 03:00 after the power supply turns on.
- [4] The power supply will switch to the constant current level at 60% in turn, starting from 1:00am, which is 08:00 after the power supply turns on.
- [5] The power supply will switch to the constant current level at 80% in turn, starting from 4:00am, which is 11:00 after the power supply turns on. The constant current level remains till 6:30am, which is 14:00 after the power supply turns on.



48~75W Constant Voltage + Constant Current LED Driver

ELG-75 series





Set up for D03-Type in Smart timer dimming software program:

	T1	T2	Т3
TIME**	01:30	11:00	
LEVEL**	70%	100%	70%

**: TIME matches Operating Time in the diagram whereas LEVEL matches Dimming Level.

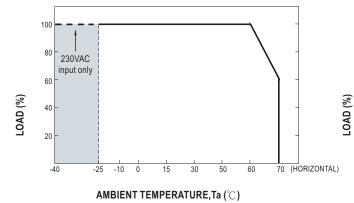
Example: If a tunnel lighting application adopts D03-Type, when turning on the power supply at 4:30pm, for instance:

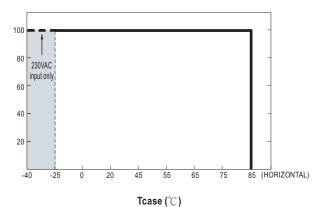
- [1] The power supply will switch to the constant current level at 70% starting from 4:30pm.
- [2] The power supply will switch to the constant current level at 100% in turn, starting from 6:00pm, which is 01:30 after the power supply turns on.
- [3] The power supply will switch to the constant current level at 70% in turn, starting from 5:00am, which is 11:00 after the power supply turns on.

The constant current level remains till 6:30am, which is 14:00 after the power supply turns on.

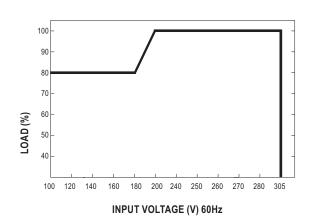


■ OUTPUT LOAD vs TEMPERATURE(Note.9)





■ STATIC CHARACTERISTIC

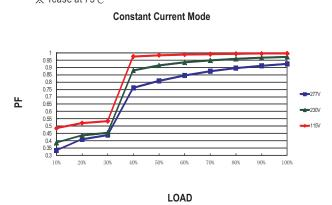


* De-rating is needed under low input voltage.

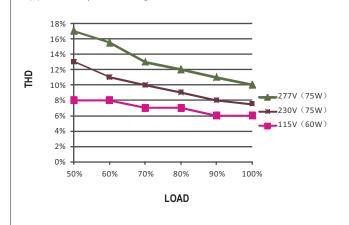
■ POWER FACTOR (PF) CHARACTERISTIC

※ Tcase at 75°

C



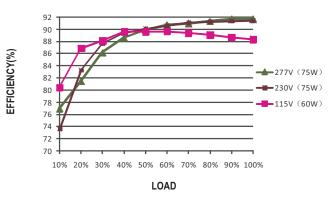
■ TOTAL HARMONIC DISTORTION (THD)



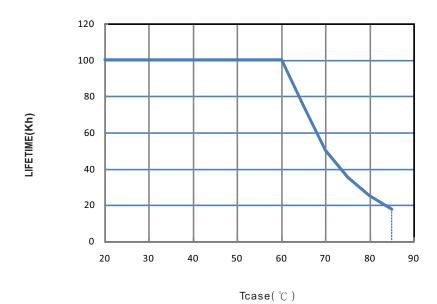
■ EFFICIENCY vs LOAD

 ${\rm ELG\text{-}75}$ series possess superior working efficiency that up to 90% can be reached in field applications.

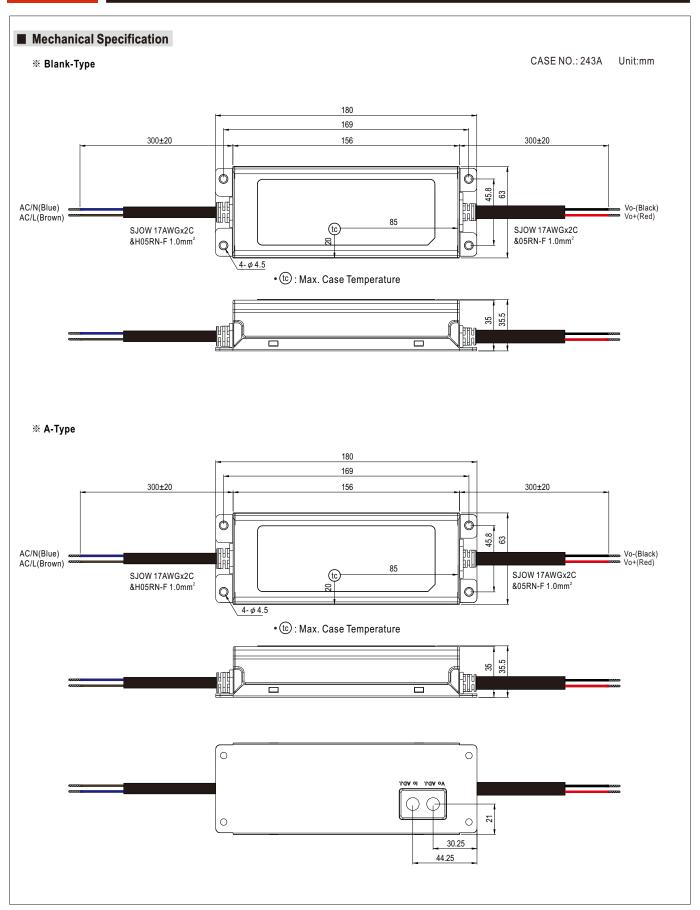
¾ 48V Model, Tcase at 75°C



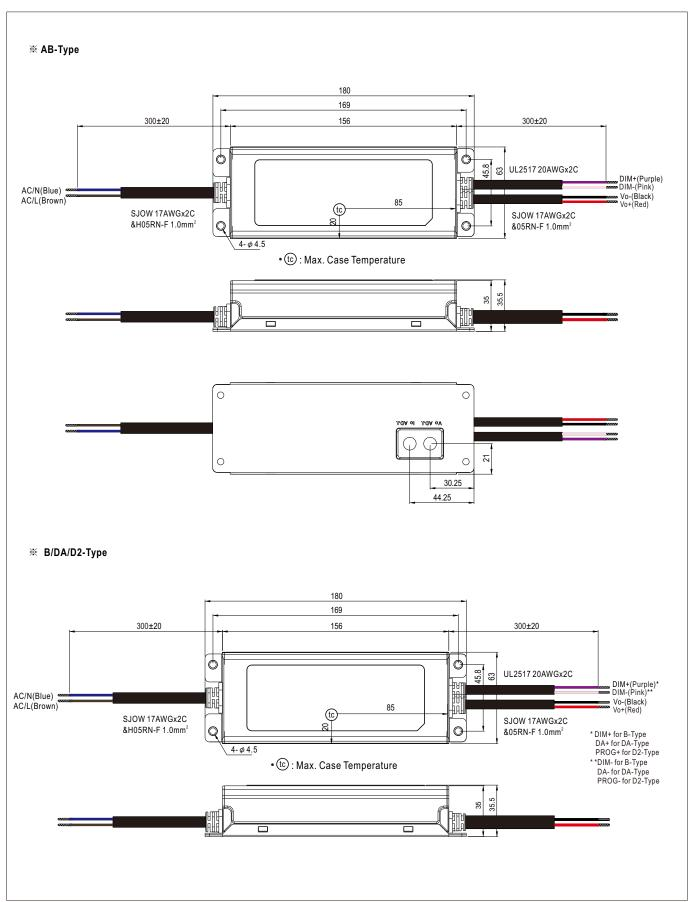




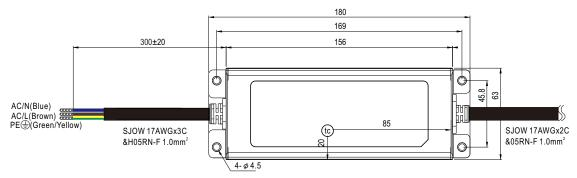
ELG-75 series







※ 3Y Model (3-wire input)



• (tc) : Max. Case Temperature

- O Note1: Please connect the case to PE for the complete EMC deliverance and safety use.
- O Note2: Please contact MEAN WELL for input wiring option with PE.

■ Installation Manual

Please refer to : http://www.meanwell.com/manual.html